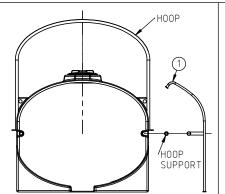
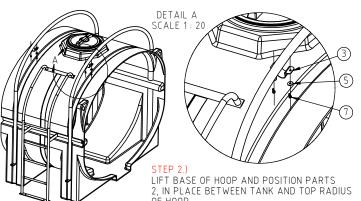
O DEN HARTOG INDUSTRIES, INC.

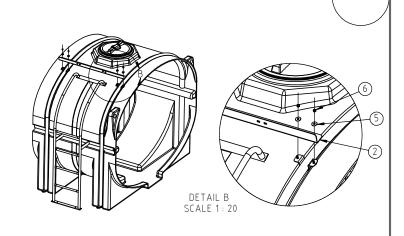
Copyright. All information furnished within this document, electronic file or design correspondence is the property of Den Hartog industries, Inc.
and shall not be used, disclosed to others or copied without the expressed written consent of Den Hartog Industries, Inc.

		PART NUMBER	DESCRIPTION	QTY.
	1	13676	4250 ELIPTICAL LADDER	1
	2	13663	FORMED LADDER STABILIZER	1
	3	13664	LADDER CLIP	2
	4	13665	5/16" X 1-3/8" X 2-3/16" U-B0LT	2
	5	10320	WASHER,5/16" FLAT ZINC	12
	6	10939	NUT, 5/16" HEX GRADE 2 ZINC	8
	7	SJ10819	BOLT, 5/16" X 1" HEX GR5 ZINC	4



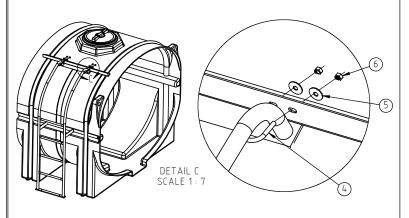
SLIDE LADDER OVERTHE HOOP SUPPORT. PLACE HOOP SUPPORT IN TANK SIDE GROOVE. LOWER HOOPS TO LOCK HOOP SUPPORTS IN PLACE.



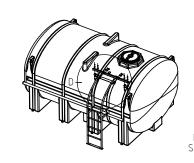


FS4250-LAD

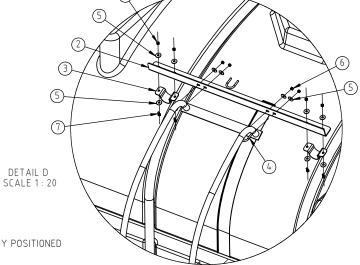
STEP 3.) LOOSELY ATTACH PART 2 TO PARTS 3 WITH 5, 6,& 7 HARDWARE



STEP 4.) LOOSELY ATTACH PART 2 TO LADDER WITH 4, 5, & 6 HARDWARE



AFTER ALL PARTS HAVE BEEN CORRECTLY POSITIONED TIGHTEN ALL HARDWARE



DRAWN / DATE MATERIAL ADH 7/16/12 APPRD. / DATE REH 7/17/12 REV DESCRIPTION BY / DATE CCN ALL DIMENSIONS ARE IN DECIMAL INCHES THIRD ANGLE PROJECTION NOTES:

TOLERANCES UNLESS OTHERWISE SPECIFIED

POLYETHYLENE ±1% @ 68°F

METAL DECIMAL ± .125' FRACTION ± 1/4" ANGLE ± 1°

ANSI 14.5M

SHOT WEIGHT: SHIPPING WEIGHT 68.00 LBS FINISH

Den Hartog INDUSTRIES, INC.

Ace Roto-Mold Injection Molding Blow Molding Sowjey

4010 HOSPERS DRIVE S. BOX 425, HOSPERS, IOWA 51238-0425

DESCRIPTION

FS4250-88 LADDER INSTALLATION INSTRUCTIONS PART NO.

SCALE

N.S.

FS4250-LAD