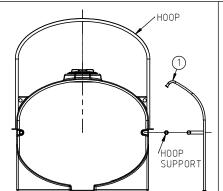
## © DEN HARTOG INDUSTRIES, INC.

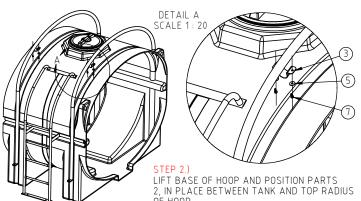
Copyright. All information furnished within this document, electronic file or design correspondence is the property of Den Hartog industries, Inc. and shall not be used, disclosed to others or copied without the expressed written consent of Den Hartog Industries, Inc.

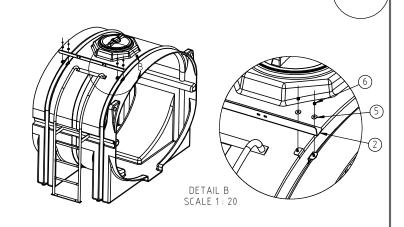
		PART NUMBER	DESCRIPTION	QTY.
	1	13675	3750 ELIPTICAL LADDER	1
	2	13663	FORMED LADDER STABILIZER	1
	3	13664	LADDER CLIP	2
	4	13665	5/16" X 1-3/8" X 2-3/16" U-B0LT	2
	5	10320	WASHER,5/16" FLAT ZINC	12
	6	10939	NUT, 5/16" HEX GRADE 2 ZINC	8
	7	SJ10819	BOLT, 5/16" X 1" HEX GR5 ZINC	4



STEP 1.

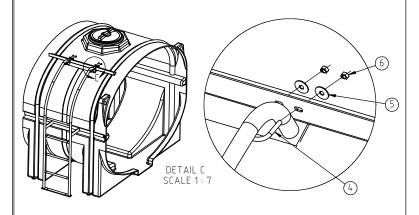
SLIDE LADDER OVER HOOP SUPPORT. PLACE HOOP SUPPORT IN TANK SIDE GROOVE. LOWER HOOPS TO LOCK HOOP SUPPORTS IN PLACE.



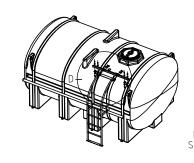


FS3750-LAD

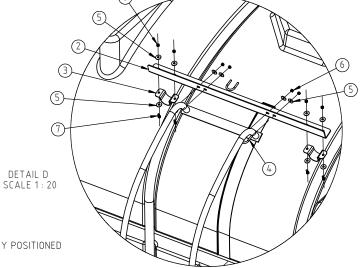
STEP 3.)
LOOSELY ATTACH PART 2 TO PARTS 3 WITH 5, 6,& 7 HARDWARE



STEP 4.)
LOOSELY ATTACH PART 2 TO LADDER WITH 4, 5, & 6 HARDWARE



STEP 5.)
AFTER ALL PARTS HAVE BEEN CORRECTLY POSITIONED TIGHTEN ALL HARDWARE



				DRAWN / DATE	MATERIAL
				ADH 7/16/12	
				APPRD. / DATE	
				REH 7/17/12	
REV	DESCRIPTION	BY / DATE	CCN		

ALL DIMENSIONS ARE IN DECIMAL INCHES TOLERANCES UNLESS OTHERWISE SPECIFIED

POLYETHYLENE ±1% @ 68° F METAL DECIMAL ± .125" FRACTION ± 1/4" ANGLE ± 1° THIRD ANGLE PROJECTION ANSI 14.5M SHOT WEIGHT:

SHIPPING WEIGHT: 62.00 LBS

FINISH:



## **Den Hartog**

INDUSTRIES, INC.

Ace Roto-Mold Injection Molding Blow Molding Sowjoy

4010 HOSPERS DRIVE S. BOX 425, HOSPERS, IOWA 51238-0425

DESCRIPTION FS3750-88 LADDER INSTALLATION INSTRUCTIONS

SCALE N.S. PART NO. FS3750-LAD